



Accreditation Quality Report





Welcome to the Joint Commission's Quality Report. We know how important reliable information is to you and your family when making health care decisions. This Quality Report will help you make the right decisions to meet your needs. Since 1951, the Joint Commission has been the national leader in setting standards for health care organizations. When a health care organization seeks accreditation, it demonstrates commitment to giving safe, high quality health care and to continually working to improve that care.

The Quality Report is only one way to determine whether a health care organization can meet your needs. Discuss this report with your doctor or with other professional acquaintances before making a care decision. In addition to the accreditation status of the organization, the Quality Report uses checks, pluses, and minuses in each of the following key areas to help you compare a health care organization with similar accredited organizations.

- National Patient Safety Goals - safety guidelines that target the prevention of medical errors such as surgery on the wrong side of the body and safe medication use.
- National Quality Improvement Goals - measures the care of patients with specific conditions such as heart failure or pregnancy.

Not all measures are relevant to or available for all types of health care organizations. The Joint Commission will add relevant measures of health care quality as more measures become available. Your comments are just as important to us. The content and format of the Quality Report will be updated from time to time based on changes in the health care industry and your suggestions. Please call Customer Service at 630-792-5800 or e-mail the Joint Commission at qualityreport@jointcommission.org with your comments and suggestions.



Summary of Quality Information

Symbol Key

- This organization achieved the best possible results.
- This organization's performance is above the target range/value.
- This organization's performance is similar to the target range/value.
- This organization's performance is below the target range/value.
- This Measure is not applicable for this organization.
- Not displayed

Footnote Key

1. The Measure or Measure Set was not reported.
2. The Measure Set does not have an overall result.
3. The number of patients is not enough for comparison purposes.
4. The measure meets the Privacy Disclosure Threshold rule.
5. The organization scored above 90% but was below most other organizations.
6. The Measure results are not statistically valid.
7. The Measure results are based on a sample of patients.
8. The number of months with Measure data is below the reporting requirement.
9. The measure results are temporarily suppressed pending resubmission of updated data.
10. Test Measure: a measure being evaluated for reliability of the individual data elements or awaiting National Quality Forum Endorsement.
11. There were no eligible patients that met the denominator criteria.

For further information and explanation of the Quality Report contents, refer to the "Quality Report User Guide."

Accreditation Programs	Accreditation Decision	Effective Date	Last Full Survey Date	Last On-Site Survey Date
Hospital	Accredited	4/14/2018	4/13/2018	5/21/2019

Accreditation programs recognized by the Centers for Medicare and Medicaid Services (CMS)

Hospital

Advanced Certification Programs	Certification Decision	Effective Date	Last Full Review Date	Last On-Site Review Date
Acute Stroke Ready Hospital	Certification	12/15/2018	12/14/2018	12/14/2018
Primary Stroke Center	Certification	12/14/2018	6/4/2021	6/4/2021

Hospital

Reporting Period:
Jan 2019 -
Dec 2019

		Compared to other Joint Commission Accredited Organizations	
		Nationwide	Statewide
2019 National Patient Safety Goals			*
National Quality Improvement Goals:			
Emergency Department Immunization Perinatal Care	Emergency Department	²	²
	Immunization	²	²
	Perinatal Care	²	²



The Joint Commission only reports measures endorsed by the National Quality Forum.



Locations of Care

* Primary Location

Locations of Care	Available Services	
CHRISTUS Santa Rosa - Alon 11503 Northwest Military Highway San Antonio, TX 78230	Services: <ul style="list-style-type: none">• Other	
CHRISTUS Santa Rosa Creekside 224 Creekside Crossing New Braunfels, TX 78130	Services: <ul style="list-style-type: none">• Other	
CHRISTUS Santa Rosa Healthcare System-Alamo Heights DBA: CHRISTUS Santa Rosa Hospital-Alamo Heights 403 Treeline Park, Building 1 San Antonio, TX 78209	Services: <ul style="list-style-type: none">• CT Scanner (Imaging/Diagnostic Services)• Ear/Nose/Throat Surgery (Surgical Services)• EEG/EKG/EMG Lab (Imaging/Diagnostic Services)• Gastroenterology (Surgical Services)• GI or Endoscopy Lab (Imaging/Diagnostic Services)• Gynecological Surgery (Surgical Services)• Inpatient Unit (Inpatient)• Interventional Radiology (Imaging/Diagnostic Services)	<ul style="list-style-type: none">• Medical /Surgical Unit (Inpatient)• Neurosurgery (Surgical Services)• Ophthalmology (Surgical Services)• Orthopedic Surgery (Surgical Services)• Plastic Surgery (Surgical Services)• Post Anesthesia Care Unit (PACU) (Inpatient)• Ultrasound (Imaging/Diagnostic Services)



Locations of Care

* Primary Location

Locations of Care	Available Services
<p>CHRISTUS Santa Rosa Hospital - Medical Center *</p> <p>DBA: CHRISTUS Santa Rosa Hospital - Medical Center</p> <p>2827 Babcock Road</p> <p>San Antonio, TX 78229</p>	<p>Joint Commission Advanced Certification Programs:</p> <ul style="list-style-type: none">• Primary Stroke Center <p>Services:</p> <ul style="list-style-type: none">• Cardiac Catheterization Lab (Surgical Services)• Cardiac Surgery (Surgical Services)• Cardiothoracic Surgery (Surgical Services)• CT Scanner (Imaging/Diagnostic Services)• Ear/Nose/Throat Surgery (Surgical Services)• EEG/EKG/EMG Lab (Imaging/Diagnostic Services)• Gastroenterology (Surgical Services)• GI or Endoscopy Lab (Imaging/Diagnostic Services)• Gynecological Surgery (Surgical Services)• Hematology/Oncology Unit (Inpatient)• Inpatient Unit (Inpatient)• Interventional Radiology (Imaging/Diagnostic Services)• Magnetic Resonance Imaging (Imaging/Diagnostic Services)• Medical /Surgical Unit (Inpatient)• Medical ICU (Intensive Care Unit)• Neurosurgery (Surgical Services)• Nuclear Medicine (Imaging/Diagnostic Services)• Ophthalmology (Surgical Services)• Orthopedic Surgery (Surgical Services)• Orthopedic/Spine Unit (Inpatient)• Outpatient Clinics (Outpatient)• Plastic Surgery (Surgical Services)• Post Anesthesia Care Unit (PACU) (Inpatient)• Surgical ICU (Intensive Care Unit)• Surgical Unit (Inpatient)• Thoracic Surgery (Surgical Services)• Ultrasound (Imaging/Diagnostic Services)• Urology (Surgical Services)• Vascular Surgery (Surgical Services)



Locations of Care

* Primary Location

Locations of Care	Available Services
CHRISTUS Santa Rosa Hospital - New Braunfels DBA: CHRISTUS Santa Rosa Hospital - New Braunfels 600 North Union Avenue New Braunfels, TX 78130	Joint Commission Advanced Certification Programs: <ul style="list-style-type: none"> Primary Stroke Center Services: <ul style="list-style-type: none"> Cardiac Catheterization Lab (Surgical Services) Cardiac Surgery (Surgical Services) Cardiothoracic Surgery (Surgical Services) CT Scanner (Imaging/Diagnostic Services) Ear/Nose/Throat Surgery (Surgical Services) EEG/EKG/EMG Lab (Imaging/Diagnostic Services) Gastroenterology (Surgical Services) Gynecological Surgery (Surgical Services) Gynecology (Inpatient) Inpatient Unit (Inpatient) Interventional Radiology (Imaging/Diagnostic Services) Labor & Delivery (Inpatient) Magnetic Resonance Imaging (Imaging/Diagnostic Services) Medical /Surgical Unit (Inpatient) Medical ICU (Intensive Care Unit) Normal Newborn Nursery (Inpatient) Nuclear Medicine (Imaging/Diagnostic Services) Orthopedic Surgery (Surgical Services) Outpatient Clinics (Outpatient) Plastic Surgery (Surgical Services) Positron Emission Tomography (PET) (Imaging/Diagnostic Services) Post Anesthesia Care Unit (PACU) (Inpatient) Sleep Laboratory (Sleep Laboratory) Surgical ICU (Intensive Care Unit) Surgical Unit (Inpatient) Thoracic Surgery (Surgical Services) Ultrasound (Imaging/Diagnostic Services) Urology (Surgical Services) Vascular Surgery (Surgical Services)
CHRISTUS Santa Rosa Hospital New Braunfels OutPt. Chemotherapy 600 North Union Avenue New Braunfels, TX 78130	Services: <ul style="list-style-type: none"> Administration of Blood Product (Outpatient) Administration of High Risk Medications (Outpatient) Outpatient Clinics (Outpatient)



Locations of Care

* Primary Location

Locations of Care	Available Services
CHRISTUS Santa Rosa Hospital- Westover Hills DBA: CHRISTUS Santa Rosa Hospital- Westover Hills 11212 State Highway 151 San Antonio, TX 78251	Joint Commission Advanced Certification Programs: <ul style="list-style-type: none"> Primary Stroke Center Services: <ul style="list-style-type: none"> Cardiac Catheterization Lab (Surgical Services) Cardiac Surgery (Surgical Services) Cardiothoracic Surgery (Surgical Services) Cardiovascular Unit (Inpatient) CT Scanner (Imaging/Diagnostic Services) Ear/Nose/Throat Surgery (Surgical Services) EEG/EKG/EMG Lab (Imaging/Diagnostic Services) Gastroenterology (Surgical Services) GI or Endoscopy Lab (Imaging/Diagnostic Services) Gynecological Surgery (Surgical Services) Gynecology (Inpatient) Inpatient Unit (Inpatient) Interventional Radiology (Inpatient, Imaging/Diagnostic Services) Labor & Delivery (Inpatient) Magnetic Resonance Imaging (Imaging/Diagnostic Services) Medical /Surgical Unit (Inpatient) Medical ICU (Intensive Care Unit) Neurosurgery (Surgical Services) Normal Newborn Nursery (Inpatient) Nuclear Medicine (Imaging/Diagnostic Services) Orthopedic Surgery (Surgical Services) Outpatient Clinics (Outpatient) Pediatric General Surgery (Inpatient - Child/Youth) Plastic Surgery (Surgical Services) Post Anesthesia Care Unit (PACU) (Inpatient) Surgical ICU (Intensive Care Unit) Surgical Unit (Inpatient) Teleradiology (Imaging/Diagnostic Services) Thoracic Surgery (Surgical Services) Ultrasound (Imaging/Diagnostic Services) Urology (Surgical Services) Vascular Surgery (Surgical Services)
CHRISTUS Santa Rosa Imaging Center- Alamo Heights 423 Treeline Park Ste 100 San Antonio, TX 78209	Services: <ul style="list-style-type: none"> Outpatient Clinics (Outpatient)
CHRISTUS Santa Rosa Orthopaedic & Sports Medicine Clinic DBA: CHRISTUS Santa Rosa Orthopaedic & Sports Medicine Clinic-WH 11212 State Highway 151, Medical Plaza 1, Suite 310 San Antonio, TX 78251	Services: <ul style="list-style-type: none"> Outpatient Clinics (Outpatient)



Locations of Care

* Primary Location

Locations of Care	Available Services
CHRISTUS Santa Rosa Orthopaedic and Sports Medicine Clinic DBA: CHRISTUS Santa Rosa Orthopaedic and Sports Medicine -AH 423 Treeline Park, Suite 350 San Antonio, TX 78209	Services: <ul style="list-style-type: none"> Outpatient Clinics (Outpatient)
CHRISTUS Santa Rosa Orthopaedics & Sports Medicine DBA: CHRISTUS Orthopaedics & Sports Medicine - San Antonio 2833 Babcock Road Suite 435 Tower 2 San Antonio, TX 78229	Services: <ul style="list-style-type: none"> Outpatient Clinics (Outpatient) Perform Invasive Procedure (Outpatient)
CHRISTUS Santa Rosa Texas Neurosurgical Spine Clinic DBA: CHRISTUS Santa Rosa Texas Neurosurgical Spine Clinic 2829 Babcock, Tower 1, Ste106 San Antonio, TX 78229	Services: <ul style="list-style-type: none"> Outpatient Clinics (Outpatient)
CHRISTUS Santa Rosa Westover Hills - Cardiac Opt Rehab Srv 11212 State Hwy 151, Medical Plaza 2, Suite 316 San Antonio, TX 78251	Services: <ul style="list-style-type: none"> Outpatient Clinics (Outpatient)
CHRISTUS Santa Rosa Westover Hills-Outpatient Rehab DBA: Westover Hills-Outpatient Rehab 11212 State Highway 151, MOB 2, Suite 305 San Antonio, TX 78251	Services: <ul style="list-style-type: none"> Outpatient Clinics (Outpatient)
CHRISTUS Santa Rosa Wound Care & Hyperaric Center - CSR-MC DBA: CHRISTUS Santa Rosa Wound Care & Hyperaric Center - CSR-MC 2833 Babcock Road, Tower 2; Ste 105 San Antonio, TX 78229	Services: <ul style="list-style-type: none"> Outpatient Clinics (Outpatient)



Locations of Care




* Primary Location

Locations of Care	Available Services
CHRISTUS Santa Rosa Wound Care & Hyperbaric Center--CSR-WH 11212 State Hwy 151, Med Plaza 2 Ste300 San Antonio, TX 78251	Services: <ul style="list-style-type: none"> Outpatient Clinics (Outpatient)
CHRISTUS Santa Rosa Wound Care & Hyperbaric CSRH-NB 598 N. Union New Braunfels, TX 78130	Services: <ul style="list-style-type: none"> Anesthesia (Outpatient) Outpatient Clinics (Outpatient)
Christus Santa Rosa-Cardiothoracic Center in New Braunfels DBA: Cardiothoracic Center 730 N. Houston Avenue New Braunfels, TX 78130	Services: <ul style="list-style-type: none"> Single Specialty Practitioner (Outpatient)
CHRISTUS Santa Rosa-Rehabilitation Services DBA: CHRISTUS Santa Rosa-Rehabilitation Services 750 Landa, Suite A New Braunfels, TX 78130	Services: <ul style="list-style-type: none"> Outpatient Clinics (Outpatient)



2019 National Patient Safety Goals

Symbol Key

-  The organization has met the National Patient Safety Goal.
-  The organization has not met the National Patient Safety Goal.
-  The Goal is not applicable for this organization.

For further information and explanation of the Quality Report contents, refer to the "Quality Report User Guide."

Hospital

Safety Goals	Organizations Should	Implemented
Improve the accuracy of patient identification.	Use of Two Patient Identifiers	
	Eliminating Transfusion Errors	
Improve the effectiveness of communication among caregivers.	Timely Reporting of Critical Tests and Critical Results	
Improve the safety of using medications.	Labeling Medications	
	Reducing Harm from Anticoagulation Therapy	
	Reconciling Medication Information	
Reduce the harm associated with clinical alarm systems.	Use Alarms Safely on Medical Equipment	
Reduce the risk of health care-associated infections.	Meeting Hand Hygiene Guidelines	
	Preventing Infections that are difficult to treat	
	Preventing Central-Line Associated Blood Stream Infections	
	Preventing Surgical Site Infections	
	Preventing Catheter-Associated Urinary Tract Infection	
The organization identifies safety risks inherent in its patient population.	Identifying Individuals at Risk for Suicide	
Universal Protocol	Conducting a Pre-Procedure Verification Process	
	Marking the Procedure Site	
	Performing a Time-Out	



National Quality Improvement Goals

Reporting Period: January 2019 - December 2019

Symbol Key

- This organization achieved the best possible results
- This organization's performance is above the target range/value.
- This organization's performance is similar to the target range/value.
- This organization's performance is below the target range/value.
- Not displayed

Footnote Key

1. The Measure or Measure Set was not reported.
2. The Measure Set does not have an overall result.
3. The number of patients is not enough for comparison purposes.
4. The measure meets the Privacy Disclosure Threshold rule.
5. The organization scored above 90% but was below most other organizations.
6. The Measure results are not statistically valid.
7. The Measure results are based on a sample of patients.
8. The number of months with Measure data is below the reporting requirement.
9. The measure results are temporarily suppressed pending resubmission of updated data.
10. Test Measure: a measure being evaluated for reliability of the individual data elements or awaiting National Quality Forum Endorsement.
11. There were no eligible patients that met the denominator criteria.

Compared to other Joint
Commission

Accredited Organizations

Measure Area	Explanation	Nationwide	Statewide
Emergency Department	This category of evidence based measures assesses the time patients remain in the hospital Emergency Department prior to inpatient admission.	2	2

Compared to other Joint Commission
Accredited Organizations

Measure	Explanation	Hospital Results	Nationwide				Statewide	
			Top 10% Scored at Most:	Weighted Median:	Top 10% Scored at Most:	Weighted Median:	Top 10% Scored at Most:	Weighted Median:
Admit Decision Time to ED Departure Time for Admitted Patients	The amount of time (in minutes) it takes from the time the physician decides to admit a patient into the hospital from the Emergency Department until the patient actually leaves the ED to go to the inpatient unit.	2 202.00 minutes 53 eligible Patients	55.00	133.00	57.00	118.11		



The Joint Commission only reports measures endorsed by the National Quality Forum.

* This information can also be viewed at www.hospitalcompare.hhs.gov

---- Null value or data not displayed.

For further information and explanation of the Quality Report contents, refer to the "Quality Report User Guide."



National Quality Improvement Goals

Reporting Period: January 2019 - December 2019

Symbol Key

- This organization achieved the best possible results
- This organization's performance is above the target range/value.
- This organization's performance is similar to the target range/value.
- This organization's performance is below the target range/value.
- Not displayed

Footnote Key

1. The Measure or Measure Set was not reported.
2. The Measure Set does not have an overall result.
3. The number of patients is not enough for comparison purposes.
4. The measure meets the Privacy Disclosure Threshold rule.
5. The organization scored above 90% but was below most other organizations.
6. The Measure results are not statistically valid.
7. The Measure results are based on a sample of patients.
8. The number of months with Measure data is below the reporting requirement.
9. The measure results are temporarily suppressed pending resubmission of updated data.
10. Test Measure: a measure being evaluated for reliability of the individual data elements or awaiting National Quality Forum Endorsement.
11. There were no eligible patients that met the denominator criteria.

Compared to other Joint
Commission

Accredited Organizations

Measure Area	Explanation	Nationwide	Statewide
Immunization	This evidence-based prevention measure set assesses immunization activity for pneumonia and influenza.	2	2

Compared to other Joint Commission
Accredited Organizations

Measure	Explanation					
		Hospital Results	Nationwide Top 10% Scored at Least:	Average Rate:	Statewide Top 10% Scored at Least:	Average Rate:
Influenza Immunization	This prevention measure addresses acute care hospitalized inpatients age 6 months and older who were screened for seasonal influenza immunization status and were vaccinated prior to discharge if indicated.	 92% of 567 eligible Patients	99%	92%	100%	93%



The Joint Commission only reports measures endorsed by the National Quality Forum.

* This information can also be viewed at www.hospitalcompare.hhs.gov

---- Null value or data not displayed.

For further information and explanation of the Quality Report contents, refer to the "Quality Report User Guide."



National Quality Improvement Goals

Reporting Period: January 2019 - December 2019

Symbol Key

- This organization achieved the best possible results
- This organization's performance is above the target range/value.
- This organization's performance is similar to the target range/value.
- This organization's performance is below the target range/value.
- Not displayed

Footnote Key

1. The Measure or Measure Set was not reported.
2. The Measure Set does not have an overall result.
3. The number of patients is not enough for comparison purposes.
4. The measure meets the Privacy Disclosure Threshold rule.
5. The organization scored above 90% but was below most other organizations.
6. The Measure results are not statistically valid.
7. The Measure results are based on a sample of patients.
8. The number of months with Measure data is below the reporting requirement.
9. The measure results are temporarily suppressed pending resubmission of updated data.
10. Test Measure: a measure being evaluated for reliability of the individual data elements or awaiting National Quality Forum Endorsement.
11. There were no eligible patients that met the denominator criteria.

Compared to other Joint Commission
Accredited Organizations

Measure Area	Explanation	Nationwide	Statewide
Perinatal Care	This category of evidenced based measures assesses the care of mothers and newborns.	2	2

Compared to other Joint Commission
Accredited Organizations

Measure	Explanation	Hospital Results	Compared to other Joint Commission Accredited Organizations			
			Nationwide	Average	Statewide	Average
			Top 10% Scored at Least:	Rate:	Top 10% Scored at Least:	Rate:
Antenatal Steroids	This measure reports the overall number of mothers who were at risk of preterm delivery at 24-32 weeks gestation receiving antenatal steroids prior to delivering preterm newborns. Antenatal steroids are steroids given before birth.	 100% of 28 eligible Patients	100%	98%	100%	98%
Cesarean Birth	This measure reports the number of first-time moms with a full-term, single baby in a head-down position who delivered the baby by cesarean section.	 ---	12%	25%	15%	27%
Elective Delivery	This measure reports the overall number of mothers who had elective vaginal deliveries or elective cesarean sections at equal to and greater than 37 weeks gestation. An elective delivery is the delivery of a newborn(s) when the mother was not in active labor or presented with spontaneous ruptured membranes prior to medical induction and/or cesarean section.	 2% of 253 eligible Patients	0%	2%	0%	2%
Exclusive Breast Milk Feeding	This measure reports the overall number of newborns who are exclusively breast milk fed during the newborns entire hospitalization. Exclusive breast milk feeding is when a newborn receives only breast milk and no other liquids or solids except for drops or syrups consisting of vitamins, minerals, or medicines.	 54% of 1738 eligible Patients	73%	51%	61%	44%
Unexpected Complications in Term Newborns per 1000 livebirths - Moderate Rate	The moderate rate equals the number of patients with moderate complications.	10 2082.00 minutes 1729 eligible Patients				



The Joint Commission only reports measures endorsed by the National Quality Forum.

* This information can also be viewed at www.hospitalcompare.hhs.gov

---- Null value or data not displayed.



National Quality Improvement Goals

Reporting Period: January 2019 - December 2019

Symbol Key

- This organization achieved the best possible results
- This organization's performance is above the target range/value.
- This organization's performance is similar to the target range/value.
- This organization's performance is below the target range/value.
- Not displayed

Footnote Key

1. The Measure or Measure Set was not reported.
2. The Measure Set does not have an overall result.
3. The number of patients is not enough for comparison purposes.
4. The measure meets the Privacy Disclosure Threshold rule.
5. The organization scored above 90% but was below most other organizations.
6. The Measure results are not statistically valid.
7. The Measure results are based on a sample of patients.
8. The number of months with Measure data is below the reporting requirement.
9. The measure results are temporarily suppressed pending resubmission of updated data.
10. Test Measure: a measure being evaluated for reliability of the individual data elements or awaiting National Quality Forum Endorsement.
11. There were no eligible patients that met the denominator criteria.

Compared to other Joint
Commission

Accredited Organizations

Measure Area	Explanation	Nationwide	Statewide
Perinatal Care	This category of evidenced based measures assesses the care of mothers and newborns.	2	2

Compared to other Joint Commission
Accredited Organizations

Measure	Explanation	Compared to other Joint Commission Accredited Organizations				
		Hospital Results	Top 10% Scored at Least:	Average Rate:	Top 10% Scored at Least:	Average Rate:
Unexpected Complications in Term Newborns per 1000 livebirths - Overall Rate	This measure looks at the number of full-term single babies with a normal birth weight and with no preexisting conditions, these are babies that are expected to do well and routinely go home with the mother.	10 3123.00 minutes 1729 eligible Patients				
Unexpected Complications in Term Newborns per 1000 livebirths - Severe Rate	The severe rate equals the number of patients with severe complications.	10 1041.00 minutes 1729 eligible Patients				



The Joint Commission only reports measures endorsed by the National Quality Forum.

* This information can also be viewed at www.hospitalcompare.hhs.gov

---- Null value or data not displayed.

For further information and explanation of the Quality Report contents, refer to the "Quality Report User Guide."