



# Accreditation Quality Report





Welcome to the Joint Commission's Quality Report. We know how important reliable information is to you and your family when making health care decisions. This Quality Report will help you make the right decisions to meet your needs. Since 1951, the Joint Commission has been the national leader in setting standards for health care organizations. When a health care organization seeks accreditation, it demonstrates commitment to giving safe, high quality health care and to continually working to improve that care.

The Quality Report is only one way to determine whether a health care organization can meet your needs. Discuss this report with your doctor or with other professional acquaintances before making a care decision. In addition to the accreditation status of the organization, the Quality Report uses checks, pluses, and minuses in each of the following key areas to help you compare a health care organization with similar accredited organizations.

- National Patient Safety Goals - safety guidelines that target the prevention of medical errors such as surgery on the wrong side of the body and safe medication use.
- National Quality Improvement Goals - measures the care of patients with specific conditions such as heart failure or pregnancy.

Not all measures are relevant to or available for all types of health care organizations. The Joint Commission will add relevant measures of health care quality as more measures become available. Your comments are just as important to us. The content and format of the Quality Report will be updated from time to time based on changes in the health care industry and your suggestions. Please call Customer Service at 630-792-5800 or e-mail the Joint Commission at [qualityreport@jointcommission.org](mailto:qualityreport@jointcommission.org) with your comments and suggestions.



## Summary of Quality Information

### Symbol Key

- This organization achieved the best possible results.
- This organization's performance is above the target range/value.
- This organization's performance is similar to the target range/value.
- This organization's performance is below the target range/value.
- This Measure is not applicable for this organization.
- Not displayed

### Footnote Key

1. The Measure or Measure Set was not reported.
2. The Measure Set does not have an overall result.
3. The number of patients is not enough for comparison purposes.
4. The measure meets the Privacy Disclosure Threshold rule.
5. The organization scored above 90% but was below most other organizations.
6. The Measure results are not statistically valid.
7. The Measure results are based on a sample of patients.
8. The number of months with Measure data is below the reporting requirement.
9. The measure results are temporarily suppressed pending resubmission of updated data.
10. Test Measure: a measure being evaluated for reliability of the individual data elements or awaiting National Quality Forum Endorsement.
11. There were no eligible patients that met the denominator criteria.

For further information and explanation of the Quality Report contents, refer to the "Quality Report User Guide."

| Accreditation Programs | Accreditation Decision | Effective Date | Last Full Survey Date | Last On-Site Survey Date |
|------------------------|------------------------|----------------|-----------------------|--------------------------|
| Hospital               | Accredited             | 10/15/2022     | 10/14/2022            | 10/14/2022               |
| Laboratory             | Accredited             | 5/8/2021       | 5/7/2021              | 5/7/2021                 |

### Accreditation programs recognized by the Centers for Medicare and Medicaid Services (CMS)

Pathology and Clinical Laboratory

Hospital

| Certified Programs | Certification Decision | Effective Date | Last Full Review Date | Last On-Site Review Date |
|--------------------|------------------------|----------------|-----------------------|--------------------------|
| Chest Pain         | Certification          | 7/14/2021      | 7/13/2021             | 7/13/2021                |

### Special Quality Awards

2014 Top Performer on Key Quality Measures®  
 2013 Top Performer on Key Quality Measures®  
 2012 Top Performer on Key Quality Measures®

|  |  | Compared to other Joint Commission Accredited Organizations |              |
|--|--|---|--------------|
|  |  | Nationwide  | Statewide    |
| Hospital                                 | <b>2022 National Patient Safety Goals</b>  |   | *            |
|  | <b>National Quality Improvement Goals:</b> |   |              |
| Reporting Period:<br>Apr 2020 - Mar 2021 | Perinatal Care                             | <sup>2</sup>  | <sup>2</sup> |
| Laboratory                               | <b>2021 National Patient Safety Goals</b>  |   | *            |



The Joint Commission only reports measures endorsed by the National Quality Forum.



Locations of Care

\* Primary Location

| Locations of Care   | Available Services   |
|---|--|
| <b>Granite City Hospital (Occupational Health)</b><br>DBA: Gateway Regional Medical Center<br>Occupational Health<br>2044 Madison Avenue<br>Suite G-6<br>Granite City, IL 62040 | <b>Services:</b> <ul style="list-style-type: none"><li>Outpatient Clinics (Outpatient)</li></ul>   |
| <b>Granite City Hospital Co LLC</b><br>DBA: Wound Care Center, a Department of Gateway Regional<br>1261 University Drive<br>Edwardsville, IL 62025                              | <b>Other Clinics/Practices located at this site:</b> <ul style="list-style-type: none"><li>Laboratory, Radiology</li></ul> <b>Services:</b> <ul style="list-style-type: none"><li>General Laboratory Tests</li><li>Outpatient Clinics (Outpatient)</li></ul> |



# Granite City Illinois Hospital Company, LLC

DBA: Gateway Regional Medical Center,  
2100 Madison Avenue, Granite City, IL

Org ID: 7351



## Locations of Care

### \* Primary Location

| Locations of Care  | Available Services  |
|--|---|
| <b>Granite City Illinois Hospital Company *</b><br>DBA: Gateway Regional Medical Center<br>2100 Madison Avenue<br>Granite City, IL 62040 | <b>Joint Commission Certified Programs:</b> <ul style="list-style-type: none"> <li>Chest Pain</li> </ul> <b>Services:</b> <ul style="list-style-type: none"> <li>Behavioral Health (Day Programs - Adult) (24-hour Acute Care/Crisis Stabilization - Adult) (Partial Hospitalization - Adult)</li> <li>Cardiac Catheterization Lab (Surgical Services)</li> <li>Cardiovascular Unit (Inpatient)</li> <li>Chemical Dependency (24-hour Acute Care/Crisis Stabilization - Adult) (Detox - Adult)</li> <li>CT Scanner (Imaging/Diagnostic Services)</li> <li>Ear/Nose/Throat Surgery (Surgical Services)</li> <li>EEG/EKG/EMG Lab (Imaging/Diagnostic Services)</li> <li>Gastroenterology (Surgical Services)</li> <li>General Laboratory Tests</li> <li>GI or Endoscopy Lab (Imaging/Diagnostic Services)</li> <li>Gynecological Surgery (Surgical Services)</li> <li>Hazardous Medication Compounding (Inpatient)</li> <li>Inpatient Unit (Inpatient)</li> <li>Interventional Radiology (Imaging/Diagnostic Services)</li> <li>Magnetic Resonance Imaging (Imaging/Diagnostic Services)</li> <li>Medical /Surgical Unit (Inpatient)</li> <li>Medical Detoxification (Inpatient)</li> <li>Medical ICU (Intensive Care Unit)</li> <li>Non-Sterile Medication Compounding (Inpatient)</li> <li>Nuclear Medicine (Imaging/Diagnostic Services)</li> <li>Ophthalmology (Surgical Services)</li> <li>Orthopedic Surgery (Surgical Services)</li> <li>Plastic Surgery (Surgical Services)</li> <li>Positron Emission Tomography (PET) (Imaging/Diagnostic Services)</li> <li>Post Anesthesia Care Unit (PACU) (Inpatient)</li> <li>Sleep Laboratory (Sleep Laboratory)</li> <li>Sterile Medication Compounding (Inpatient)</li> <li>Surgical ICU (Intensive Care Unit)</li> <li>Surgical Unit (Inpatient)</li> <li>Toxicology</li> <li>Ultrasound (Imaging/Diagnostic Services)</li> <li>Urology (Surgical Services)</li> </ul> |
| <b>Granite City Illinois Hospital Company LLC</b><br>DBA: Gateway Urgent Care<br>4273 South Rte 159<br>Glen Carbon, IL 62034             | <b>Services:</b> <ul style="list-style-type: none"> <li>General Laboratory Tests</li> <li>Urgent Care (Outpatient)</li> </ul>   |



# Granite City Illinois Hospital Company, LLC

DBA: Gateway Regional Medical Center,  
2100 Madison Avenue, Granite City, IL

Org ID: 7351



## Locations of Care




### \* Primary Location

| Locations of Care   | Available Services  |
|---|---|
| <b>Granite City Illinois Hospital Company LLC</b><br>DBA: Gateway Urgent Care<br>1000 Eleven South, Suite 1A<br>Columbia, IL 62236                                      | <b>Services:</b> <ul style="list-style-type: none"> <li>General Laboratory Tests</li> <li>Urgent Care (Outpatient)</li> </ul> |
| <b>Granite City Illinois Hospital Company, LLC</b><br>DBA: Gateway Imaging - Waterloo, A Department of Gateway Regional<br>509 Hamacher Suite 300<br>Waterloo, IL 62298 | <b>Services:</b> <ul style="list-style-type: none"> <li>Single Specialty Practitioner (Outpatient)</li> </ul>                 |



## 2022 National Patient Safety Goals

### Symbol Key

-  The organization has met the National Patient Safety Goal.
-  The organization has not met the National Patient Safety Goal.
-  The Goal is not applicable for this organization.

For further information and explanation of the Quality Report contents, refer to the "Quality Report User Guide."

### Hospital

| Safety Goals   | Organizations Should                                    | Implemented   |
|--|---|---|
| Improve the accuracy of patient identification.                              | Use of Two Patient Identifiers                          |    |
| Improve the effectiveness of communication among caregivers.                 | Timely Reporting of Critical Tests and Critical Results |    |
| Improve the safety of using medications.                                     | Labeling Medications                                    |    |
|  | Reducing Harm from Anticoagulation Therapy              |    |
|  | Reconciling Medication Information                      |    |
| Reduce the harm associated with clinical alarm systems.                      | Use Alarms Safely on Medical Equipment                  |    |
| Reduce the risk of health care-associated infections.                        | Meeting Hand Hygiene Guidelines                         |    |
| The organization identifies safety risks inherent in its patient population. | Identifying Individuals at Risk for Suicide             |   |
| Universal Protocol   | Conducting a Pre-Procedure Verification Process         |  |
|  | Marking the Procedure Site                              |  |
|  | Performing a Time-Out                                   |  |





## National Quality Improvement Goals

Reporting Period: April 2020 - March 2021

### Symbol Key

- This organization achieved the best possible results
- This organization's performance is above the target range/value.
- This organization's performance is similar to the target range/value.
- This organization's performance is below the target range/value.
- Not displayed

### Footnote Key

1. The Measure or Measure Set was not reported.
2. The Measure Set does not have an overall result.
3. The number of patients is not enough for comparison purposes.
4. The measure meets the Privacy Disclosure Threshold rule.
5. The organization scored above 90% but was below most other organizations.
6. The Measure results are not statistically valid.
7. The Measure results are based on a sample of patients.
8. The number of months with Measure data is below the reporting requirement.
9. The measure results are temporarily suppressed pending resubmission of updated data.
10. Test Measure: a measure being evaluated for reliability of the individual data elements or awaiting National Quality Forum Endorsement.
11. There were no eligible patients that met the denominator criteria.

Compared to other Joint Commission  
Accredited Organizations

| Measure Area   | Explanation  | Nationwide | Statewide |
|----------------|--|------------|-----------|
| Perinatal Care | This category of evidenced based measures assesses the care of mothers and newborns. | 2          | 2         |

Compared to other Joint Commission  
Accredited Organizations

| Measure   | Explanation   | Compared to other Joint Commission Accredited Organizations |  |                  |   |                  |
|---|---|---|--|------------------|---|------------------|
|   |   | Hospital Results  | Nationwide<br>Top 10%<br>Scored<br>at Least: | Average<br>Rate: | Statewide<br>Top 10%<br>Scored<br>at Least: | Average<br>Rate: |
| Cesarean Birth  | This measure reports the number of first-time moms with a full-term, single baby in a head-down position who delivered the baby by cesarean section.  | 8<br>----   | 16%  | 25%              | 16%   | 25%              |
| Elective Delivery   | This measure reports the overall number of mothers who had elective vaginal deliveries or elective cesarean sections at equal to and greater than 37 weeks gestation to less than 39 weeks gestation. An elective delivery is the delivery of a newborn(s) when the mother was not in active labor or presented with spontaneous ruptured membranes prior to medical induction and/or cesarean section. | 3<br>----   | 0%   | 2%               | 0%  | 7%               |
| Exclusive Breast Milk Feeding   | This measure reports the overall number of newborns who are exclusively breast milk fed during the newborns entire hospitalization. Exclusive breast milk feeding is when a newborn receives only breast milk and no other liquids or solids except for drops or syrups consisting of vitamins, minerals, or medicines.   | 3<br>----   | 71%  | 50%              | 60%   | 43%              |
| Unexpected Complications in Term Newborns per 1000 livebirths - Moderate Rate | The moderate rate equals the number of patients with moderate complications.  | 3<br>----   | 212%   | 1780%            | 208%  | 1789%            |
| Unexpected Complications in Term Newborns per 1000 livebirths - Overall Rate  | This measure looks at the number of full-term single babies with a normal birth weight and with no preexisting conditions, these are babies that are expected to do well and routinely go home with the mother.   | 3<br>----   | 1508%  | 3084%            | 1325%                                       | 2913%            |
| Unexpected Complications in Term Newborns per 1000 livebirths - Severe Rate   | The severe rate equals the number of patients with severe complications.  | 3<br>----   | 501%   | 1303%            | 315%  | 1124%            |



The Joint Commission only reports measures endorsed by the National Quality Forum.

\* This information can also be viewed at [www.hospitalcompare.hhs.gov](http://www.hospitalcompare.hhs.gov)

---- Null value or data not displayed.

For further information and explanation of the Quality Report contents, refer to the "Quality Report User Guide."





## 2021 National Patient Safety Goals

### Symbol Key

-  The organization has met the National Patient Safety Goal.
-  The organization has not met the National Patient Safety Goal.
-  The Goal is not applicable for this organization.

### Laboratory

| Safety Goals   | Organizations Should                                    | Implemented   |
|--|---|---|
| Improve the accuracy of patient identification.              | Use of Two Patient Identifiers                          |  |
| Improve the effectiveness of communication among caregivers. | Timely Reporting of Critical Tests and Critical Results |  |
| Reduce the risk of health care-associated infections         | Meeting Hand Hygiene Guidelines                         |  |

For further information and explanation of the Quality Report contents, refer to the "Quality Report User Guide."