



Accreditation Quality Report





Welcome to the Joint Commission's Quality Report. We know how important reliable information is to you and your family when making health care decisions. This Quality Report will help you make the right decisions to meet your needs. Since 1951, the Joint Commission has been the national leader in setting standards for health care organizations. When a health care organization seeks accreditation, it demonstrates commitment to giving safe, high quality health care and to continually working to improve that care.

The Quality Report is only one way to determine whether a health care organization can meet your needs. Discuss this report with your doctor or with other professional acquaintances before making a care decision. In addition to the accreditation status of the organization, the Quality Report uses checks, pluses, and minuses in each of the following key areas to help you compare a health care organization with similar accredited organizations.

- National Patient Safety Goals - safety guidelines that target the prevention of medical errors such as surgery on the wrong side of the body and safe medication use.
- National Quality Improvement Goals - measures the care of patients with specific conditions such as heart failure or pregnancy.

Not all measures are relevant to or available for all types of health care organizations. The Joint Commission will add relevant measures of health care quality as more measures become available. Your comments are just as important to us. The content and format of the Quality Report will be updated from time to time based on changes in the health care industry and your suggestions. Please call Customer Service at 630-792-5800 or e-mail the Joint Commission at qualityreport@jointcommission.org with your comments and suggestions.



Summary of Quality Information

Symbol Key

- This organization achieved the best possible results.
- This organization's performance is above the target range/value.
- This organization's performance is similar to the target range/value.
- This organization's performance is below the target range/value.
- This Measure is not applicable for this organization.
- Not displayed

Footnote Key

1. The Measure or Measure Set was not reported.
2. The Measure Set does not have an overall result.
3. The number of patients is not enough for comparison purposes.
4. The measure meets the Privacy Disclosure Threshold rule.
5. The organization scored above 90% but was below most other organizations.
6. The Measure results are not statistically valid.
7. The Measure results are based on a sample of patients.
8. The number of months with Measure data is below the reporting requirement.
9. The measure results are temporarily suppressed pending resubmission of updated data.
10. Test Measure: a measure being evaluated for reliability of the individual data elements or awaiting National Quality Forum Endorsement.
11. There were no eligible patients that met the denominator criteria.

For further information and explanation of the Quality Report contents, refer to the "Quality Report User Guide."

Accreditation Programs	Accreditation Decision	Effective Date	Last Full Survey Date	Last On-Site Survey Date
Ambulatory Care	Accredited	8/12/2021	8/11/2021	8/11/2021
Hospital	Accredited	7/24/2021	7/23/2021	7/23/2021

Accreditation programs recognized by the Centers for Medicare and Medicaid Services (CMS)

Hospital

Advanced Certification Programs	Certification Decision	Effective Date	Last Full Review Date	Last On-Site Review Date
Advanced Comprehensive Stroke Center	Certification	1/28/2021	12/9/2022	12/9/2022
Heart Failure	Certification	10/6/2021	10/5/2021	10/5/2021
Ventricular Assist Device	Certification	10/8/2021	10/7/2021	10/7/2021

Special Quality Awards

2015 Silver Get With The Guidelines - Resuscitation

2013 Gold Plus Get With The Guidelines - Stroke

		Compared to other Joint Commission Accredited Organizations	
		Nationwide	Statewide
Ambulatory Care	2021 National Patient Safety Goals		*
Hospital	2021 National Patient Safety Goals		*
Reporting Period: Apr 2020 - Mar 2021	National Quality Improvement Goals:		
	Perinatal Care	²	²



The Joint Commission only reports measures endorsed by the National Quality Forum.



Locations of Care

* Primary Location

Locations of Care	Available Services
Apex Athletic Performance 903 Huger Street Columbia, SC 29201	Services: <ul style="list-style-type: none"> Single Specialty Practitioner (Outpatient)
Family Practice Clinic 3209 Colonial Drive Columbia, SC 29203	Services: <ul style="list-style-type: none"> General Laboratory Tests Outpatient Clinics (Outpatient)
Northeast Diagnostic DBA: Northeast Diagnostic Imaging 115 Blarney Drive Suite 206 Columbia, SC 29223	Services: <ul style="list-style-type: none"> Outpatient Clinics (Outpatient)
Parkridge Sleep Lab DBA: Parkridge Sleep Lab at the Hyatt Hotel 1130 Kinley Rd. Irmo, SC 29063	Services: <ul style="list-style-type: none"> Outpatient Clinics (Outpatient) Sleep Studies (Outpatient)
Prisma Health Breast Center One Medical Park Drive, Suite 120 Columbia, SC 29203	Other Clinics/Practices located at this site: <ul style="list-style-type: none"> Palmetto Health MRI, Suite 110 Services: <ul style="list-style-type: none"> Outpatient Clinics (Outpatient)
Prisma Health Cancer Institute—Columbia 14 Medical Park Drive, Suite 410 Columbia, SC 29203	Services: <ul style="list-style-type: none"> Hematology/Blood Treatment (Outpatient) Infusion Therapy (Outpatient)
Prisma Health CH Hospital Outpt Physical&Specialty Therapy 14 Medical Park Drive, Suite 100 Columbia, SC 29203	Other Clinics/Practices located at this site: <ul style="list-style-type: none"> Cardiac/Pulmonary Rehab Children's Hospital Outpatient Clinic, Suite 400 Services: <ul style="list-style-type: none"> Outpatient Clinics (Outpatient)
Prisma Health Diagnostic Imaging 3 Medical Park Drive, Suite 440 Columbia, SC 29203	Other Clinics/Practices located at this site: <ul style="list-style-type: none"> Palmetto Health USC Medical Group Vascular Palmetto Health Wound Center Sleep Lab & EEG Services: <ul style="list-style-type: none"> Outpatient Clinics (Outpatient) Perform Invasive Procedure (Outpatient)



Prisma Health Richland

DBA: Prisma Health Richland,
5 Richland Medical Park Drive, Columbia, SC

Org ID: 6588



Locations of Care

* Primary Location

Locations of Care	Available Services
Prisma Health Infusion Center 3010 Farrow Rd, Suite 110 Columbia, SC 29203	Other Clinics/Practices located at this site: <ul style="list-style-type: none"> Physical and Speciality Therapy Research Physical Therapy Specialist Senior Primary Care Services: <ul style="list-style-type: none"> Administration of Blood Product (Outpatient) Outpatient Clinics (Outpatient)
Prisma Health Internal Medicine 1801 Sunset Drive Columbia, SC 29203	Services: <ul style="list-style-type: none"> Outpatient Clinics (Outpatient)



Locations of Care

* Primary Location

Locations of Care	Available Services
Prisma Health Richland * DBA: Prisma Health Richland 5 Richland Medical Park Columbia, SC 29203	Joint Commission Advanced Certification Programs: <ul style="list-style-type: none"> Advanced Comprehensive Stroke Center Heart Failure Ventricular Assist Device Other Clinics/Practices located at this site: <ul style="list-style-type: none"> Palmetto Health Richland Advanced Heart Health Center Palmetto Heart Services: <ul style="list-style-type: none"> Cardiac Catheterization Lab (Surgical Services) Cardiac Surgery (Surgical Services) Cardiothoracic Surgery (Surgical Services) Cardiovascular Unit (Inpatient) Coronary Care Unit (Inpatient) CT Scanner (Imaging/Diagnostic Services) Dialysis Unit (Inpatient) Ear/Nose/Throat Surgery (Surgical Services) EEG/EKG/EMG Lab (Imaging/Diagnostic Services) Gastroenterology (Surgical Services) GI or Endoscopy Lab (Imaging/Diagnostic Services) Gynecological Surgery (Surgical Services) Gynecology (Inpatient) Hematology/Oncology Unit (Inpatient) Inpatient Unit (Inpatient) Interventional Radiology (Imaging/Diagnostic Services) Labor & Delivery (Inpatient) Magnetic Resonance Imaging (Imaging/Diagnostic Services) Mammography Medical /Surgical Unit (Inpatient) Medical ICU (Intensive Care Unit) Neuro/Spine ICU (Intensive Care Unit) Neuro/Spine Unit (Inpatient) Neurosurgery (Surgical Services) Normal Newborn Nursery (Inpatient) Nuclear Medicine (Imaging/Diagnostic Services) Ophthalmology (Surgical Services) Orthopedic Surgery (Surgical Services) Orthopedic/Spine Unit (Inpatient) Outpatient Clinics (Outpatient) Pediatric Unit (Inpatient) Plastic Surgery (Surgical Services) Post Anesthesia Care Unit (PACU) (Inpatient) Radiation Oncology (Imaging/Diagnostic Services) Sleep Laboratory (Sleep Laboratory) Sleep Studies (Outpatient) Surgical ICU (Intensive Care Unit) Surgical Unit (Inpatient) Thoracic Surgery (Surgical Services) Ultrasound (Imaging/Diagnostic Services) Urology (Surgical Services) Vascular Surgery (Surgical Services)



Locations of Care

* Primary Location

Locations of Care	Available Services
Prisma Health Richland Advanced Heart Health Center DBA: Advanced Heart Health Center 6 Richland Medical Park Drive, 1 st floor Columbia, SC 29203	Services: <ul style="list-style-type: none"> Single Specialty Practitioner (Outpatient)
Prisma Health Senior Primary Care 3010 Farrow Road Suite 300 Columbia, SC 29203	Services: <ul style="list-style-type: none"> Outpatient Clinics (Outpatient)
Prisma Health USC Orthopedic Rehab 102 Saluda Pointe Drive Lexington, SC 29072	Services: <ul style="list-style-type: none"> Single Specialty Practitioner (Outpatient)
Prisma Health USC Orthopedic Rehab 101 Business Park, 2nd floor Columbia, SC 29204	Services: <ul style="list-style-type: none"> Single Specialty Practitioner (Outpatient)
Prisma Health USC Orthopedic Rehab 300 Palmetto Health Parkway, Suite 201 Columbia, SC 29212	Services: <ul style="list-style-type: none"> Single Specialty Practitioner (Outpatient)
Prisma Health USC Orthopedic Rehab 3600 Forest Drive, Suite 101 Columbia, SC 29204	Services: <ul style="list-style-type: none"> Single Specialty Practitioner (Outpatient)
Prisma Health USC orthopedic Rehab Chapin 1221 Chapin Rd, Suite D Chapin, SC 29036	Services: <ul style="list-style-type: none"> Outpatient Clinics (Outpatient)
Prisma Health USC Orthopedic Rehab Winnsboro 80 US Hwy 321 Bypass N Winnsboro, SC 29180	Services: <ul style="list-style-type: none"> Outpatient Clinics (Outpatient)
Prisma Health Womens Services 1801 Sunset Drive Columbia, SC 29203	Other Clinics/Practices located at this site: <ul style="list-style-type: none"> Palmetto Health Internal Medicine Services: <ul style="list-style-type: none"> Outpatient Clinics (Outpatient)
Prisma Health-USC Cardiology Columbia Heart 8 Richland Medical Park Suite 300 Columbia, SC 29201	Other Clinics/Practices located at this site: <ul style="list-style-type: none"> Palmetto Health USC Cardiac Surgery Palmetto Health USC Cardiology Palmetto Heart Prisma Health -USC Cardiology Columbia Heart CT Services: <ul style="list-style-type: none"> Single Specialty Practitioner (Outpatient)



Locations of Care

* Primary Location

Locations of Care	Available Services
Richland Springs 11 Medical Park Drive Columbia, SC 29203	Services: <ul style="list-style-type: none"> Behavioral Health (24-hour Acute Care/Crisis Stabilization - Adult) Community Integration (Non 24 Hour Care)









2021 National Patient Safety Goals

Symbol Key

-  The organization has met the National Patient Safety Goal.
-  The organization has not met the National Patient Safety Goal.
-  The Goal is not applicable for this organization.

For further information and explanation of the Quality Report contents, refer to the "Quality Report User Guide."




Ambulatory Care

Safety Goals	Organizations Should	Implemented
Improve the accuracy of patient identification.	Use of Two Patient Identifiers	
Improve the safety of using medications.	Labeling Medications	
	Reducing Harm from Anticoagulation Therapy	
	Reconciling Medication Information	
Reduce the risk of health care-associated infections	Meeting Hand Hygiene Guidelines	
Universal Protocol	Conducting a Pre-Procedure Verification Process	



2021 National Patient Safety Goals

Symbol Key

-  The organization has met the National Patient Safety Goal.
-  The organization has not met the National Patient Safety Goal.
-  The Goal is not applicable for this organization.

For further information and explanation of the Quality Report contents, refer to the "Quality Report User Guide."

Hospital

Safety Goals	Organizations Should	Implemented
Improve the accuracy of patient identification.	Use of Two Patient Identifiers	
Improve the effectiveness of communication among caregivers.	Timely Reporting of Critical Tests and Critical Results	
Improve the safety of using medications.	Labeling Medications	
	Reducing Harm from Anticoagulation Therapy	
	Reconciling Medication Information	
Reduce the harm associated with clinical alarm systems.	Use Alarms Safely on Medical Equipment	
Reduce the risk of health care-associated infections.	Meeting Hand Hygiene Guidelines	
The organization identifies safety risks inherent in its patient population.	Identifying Individuals at Risk for Suicide	
Universal Protocol	Conducting a Pre-Procedure Verification Process	
	Marking the Procedure Site	
	Performing a Time-Out	



National Quality Improvement Goals

Reporting Period: April 2020 - March 2021

Symbol Key

- This organization achieved the best possible results
- This organization's performance is above the target range/value.
- This organization's performance is similar to the target range/value.
- This organization's performance is below the target range/value.
- Not displayed

Footnote Key

1. The Measure or Measure Set was not reported.
2. The Measure Set does not have an overall result.
3. The number of patients is not enough for comparison purposes.
4. The measure meets the Privacy Disclosure Threshold rule.
5. The organization scored above 90% but was below most other organizations.
6. The Measure results are not statistically valid.
7. The Measure results are based on a sample of patients.
8. The number of months with Measure data is below the reporting requirement.
9. The measure results are temporarily suppressed pending resubmission of updated data.
10. Test Measure: a measure being evaluated for reliability of the individual data elements or awaiting National Quality Forum Endorsement.
11. There were no eligible patients that met the denominator criteria.

Compared to other Joint
Commission

Accredited Organizations

Measure Area	Explanation	Nationwide	Statewide
Perinatal Care	This category of evidenced based measures assesses the care of mothers and newborns.	2	2

Compared to other Joint Commission
Accredited Organizations

Measure	Explanation	Hospital Results	Compared to other Joint Commission Accredited Organizations			
			Nationwide	Average Rate:	Statewide	Average Rate:
Cesarean Birth	This measure reports the number of first-time moms with a full-term, single baby in a head-down position who delivered the baby by cesarean section.		16%	25%	20%	27%
Elective Delivery	This measure reports the overall number of mothers who had elective vaginal deliveries or elective cesarean sections at equal to and greater than 37 weeks gestation to less than 39 weeks gestation. An elective delivery is the delivery of a newborn(s) when the mother was not in active labor or presented with spontaneous ruptured membranes prior to medical induction and/or cesarean section.	 0% of 118 eligible Patients	0%	2%	0%	1%
Exclusive Breast Milk Feeding	This measure reports the overall number of newborns who are exclusively breast milk fed during the newborns entire hospitalization. Exclusive breast milk feeding is when a newborn receives only breast milk and no other liquids or solids except for drops or syrups consisting of vitamins, minerals, or medicines.	 42% of 1474 eligible Patients	71%	50%	57%	41%
Unexpected Complications in Term Newborns per 1000 livebirths - Moderate Rate	The moderate rate equals the number of patients with moderate complications.	 1176% of 1360 eligible Patients	212%	1780%	104%	1809%
Unexpected Complications in Term Newborns per 1000 livebirths - Overall Rate	This measure looks at the number of full-term single babies with a normal birth weight and with no preexisting conditions, these are babies that are expected to do well and routinely go home with the mother.	 1617% of 1360 eligible Patients	1508%	3084%	2039%	3176%



The Joint Commission only reports measures endorsed by the National Quality Forum.

* This information can also be viewed at www.hospitalcompare.hhs.gov

---- Null value or data not displayed.






For further information
and explanation of the
Quality Report contents,
refer to the "Quality
Report User Guide."



National Quality Improvement Goals

Reporting Period: April 2020 - March 2021



Symbol Key

-  This organization achieved the best possible results
-  This organization's performance is above the target range/value.
-  This organization's performance is similar to the target range/value.
-  This organization's performance is below the target range/value.
-  Not displayed


Footnote Key

1. The Measure or Measure Set was not reported.
2. The Measure Set does not have an overall result.
3. The number of patients is not enough for comparison purposes.
4. The measure meets the Privacy Disclosure Threshold rule.
5. The organization scored above 90% but was below most other organizations.
6. The Measure results are not statistically valid.
7. The Measure results are based on a sample of patients.
8. The number of months with Measure data is below the reporting requirement.
9. The measure results are temporarily suppressed pending resubmission of updated data.
10. Test Measure: a measure being evaluated for reliability of the individual data elements or awaiting National Quality Forum Endorsement.
11. There were no eligible patients that met the denominator criteria.

Compared to other Joint Commission
Accredited Organizations

Measure Area	Explanation	Nationwide	Statewide
Perinatal Care	This category of evidenced based measures assesses the care of mothers and newborns.	 2	 2

Compared to other Joint Commission
Accredited Organizations

Measure	Explanation	Hospital Results	Compared to other Joint Commission Accredited Organizations			
			Nationwide	Average Rate:	Statewide	Average Rate:
Unexpected Complications in Term Newborns per 1000 livebirths - Severe Rate	The severe rate equals the number of patients with severe complications.	 441% of 1360 eligible Patients	Top 10% Scored at Least: 501%	1303%	Top 10% Scored at Least: 471%	1367%



The Joint Commission only reports measures endorsed by the National Quality Forum.

* This information can also be viewed at www.hospitalcompare.hhs.gov

---- Null value or data not displayed.

For further information and explanation of the Quality Report contents, refer to the "Quality Report User Guide."