



Accreditation Quality Report





Welcome to the Joint Commission's Quality Report. We know how important reliable information is to you and your family when making health care decisions. This Quality Report will help you make the right decisions to meet your needs. Since 1951, the Joint Commission has been the national leader in setting standards for health care organizations. When a health care organization seeks accreditation, it demonstrates commitment to giving safe, high quality health care and to continually working to improve that care.

The Quality Report is only one way to determine whether a health care organization can meet your needs. Discuss this report with your doctor or with other professional acquaintances before making a care decision. In addition to the accreditation status of the organization, the Quality Report uses checks, pluses, and minuses in each of the following key areas to help you compare a health care organization with similar accredited organizations.

- National Patient Safety Goals - safety guidelines that target the prevention of medical errors such as surgery on the wrong side of the body and safe medication use.
- National Quality Improvement Goals - measures the care of patients with specific conditions such as heart failure or pregnancy.

Not all measures are relevant to or available for all types of health care organizations. The Joint Commission will add relevant measures of health care quality as more measures become available. Your comments are just as important to us. The content and format of the Quality Report will be updated from time to time based on changes in the health care industry and your suggestions. Please call Customer Service at 630-792-5800 or e-mail the Joint Commission at qualityreport@jointcommission.org with your comments and suggestions.



Summary of Quality Information

Symbol Key

- This organization achieved the best possible results
- This organization's performance is above the target range/value.
- This organization's performance is similar to the target range/value.
- This organization's performance is below the target range/value.
- Not displayed

Footnote Key

1. The Measure or Measure Set was not reported.
2. The Measure Set does not have an overall result.
3. The number of patients is not enough for comparison purposes.
4. The measure meets the Privacy Disclosure Threshold rule.
5. The organization scored above 90% but was below most other organizations.
6. The Measure results are not statistically valid.
7. The Measure results are based on a sample of patients.
8. The number of months with Measure data is below the reporting requirement.
9. The measure results are temporarily suppressed pending resubmission of updated data.
10. Test Measure: a measure being evaluated for reliability of the individual data elements or awaiting National Quality Forum Endorsement.
11. There were no eligible patients that met the denominator criteria.

For further information and explanation of the Quality Report contents, refer to the "Quality Report User Guide."

Accreditation Programs	Accreditation Decision	Effective Date	Last Full Survey Date	Last On-Site Survey Date
Hospital	Accredited	11/14/2020	11/13/2020	11/13/2020

Accreditation programs recognized by the Centers for Medicare and Medicaid Services (CMS)

Hospital

Certification programs recognized by the Centers for Medicare and Medicaid Services (CMS)

Ventricular Assist Device

Advanced Certification Programs	Certification Decision	Effective Date	Last Full Review Date	Last On-Site Review Date
Advanced Comprehensive Stroke Center	Certification	3/14/2018	12/30/2020	12/30/2020
Advanced Palliative Care	Certification	5/1/2018	4/30/2018	4/30/2018
Heart Failure	Certification	5/12/2018	5/11/2018	5/11/2018
Ventricular Assist Device	Certification	2/22/2018	2/21/2018	2/21/2018

Certified Programs	Certification Decision	Effective Date	Last Full Review Date	Last On-Site Review Date
Acute Myocardial Infarction	Certification	5/11/2018	5/10/2018	5/10/2018
Joint Replacement - Hip	Certification	10/10/2020	10/9/2020	10/9/2020
Joint Replacement - Knee	Certification	10/10/2020	10/9/2020	10/9/2020

Special Quality Awards

2013 Top Performer on Key Quality Measures®
 2012 Top Performer on Key Quality Measures®
 2015 Hospital Magnet Award
 2015 Metabolic and Bariatric Surgery Accreditation and Quality Improvement Program
 2014 Magnet Award
 2014 ACS National Surgical Quality Improvement Program
 2013 Gold Get With The Guidelines - Heart Failure
 2013 Gold Get With The Guidelines - Stroke



Summary of Quality Information

Symbol Key


- This organization achieved the best possible results
- This organization's performance is above the target range/value.
- This organization's performance is similar to the target range/value.
- This organization's performance is below the target range/value.
- Not displayed

Footnote Key

- 1. The Measure or Measure Set was not reported.
- 2. The Measure Set does not have an overall result.
- 3. The number of patients is not enough for comparison purposes.
- 4. The measure meets the Privacy Disclosure Threshold rule.
- 5. The organization scored above 90% but was below most other organizations.
- 6. The Measure results are not statistically valid.
- 7. The Measure results are based on a sample of patients.
- 8. The number of months with Measure data is below the reporting requirement.
- 9. The measure results are temporarily suppressed pending resubmission of updated data.
- 10. Test Measure: a measure being evaluated for reliability of the individual data elements or awaiting National Quality Forum Endorsement.
- 11. There were no eligible patients that met the denominator criteria.

For further information and explanation of the Quality Report contents, refer to the "Quality Report User Guide."

		Compared to other Joint Commission Accredited Organizations	
		Nationwide	Statewide
Hospital Reporting Period: Jan 2019 - Dec 2019	National Quality Improvement Goals:		
	Emergency Department	2	2
	Perinatal Care	2	2

 The Joint Commission only reports measures endorsed by the National Quality Forum.



Locations of Care

* Primary Location

Locations of Care	Available Services
Bon Secours St. Mary's Hospital of Richmond Inc. * DBA: Bon Secours St. Mary's Hospital 5801 Bremon Road Richmond, VA 23226	<p>Joint Commission Advanced Certification Programs:</p> <ul style="list-style-type: none"> Advanced Comprehensive Stroke Center Advanced Palliative Care Heart Failure Ventricular Assist Device <p>Joint Commission Certified Programs:</p> <ul style="list-style-type: none"> Acute Myocardial Infarction Joint Replacement - Hip Joint Replacement - Knee <p>Other Clinics/Practices located at this site:</p> <ul style="list-style-type: none"> Bon Secours Advanced Heart Failure Center Cardiovascular Associates of Virginia Richmond Cardiology Associates Virginia Cardiovascular Specialists <p>Services:</p> <ul style="list-style-type: none"> Behavioral Health (24-hour Acute Care/Crisis Stabilization - Adult) Brachytherapy (Imaging/Diagnostic Services) Cardiac Catheterization Lab (Surgical Services) Cardiac Surgery (Surgical Services) Cardiothoracic Surgery (Surgical Services) Cardiovascular Unit (Inpatient) Chemical Dependency (24-hour Acute Care/Crisis Stabilization - Adult) (Detox - Adult) Coronary Care Unit (Inpatient) CT Scanner (Imaging/Diagnostic Services) Ear/Nose/Throat Surgery (Surgical Services) EEG/EKG/EMG Lab (Imaging/Diagnostic Services) Gastroenterology (Surgical Services) GI or Endoscopy Lab (Imaging/Diagnostic Services) Gynecological Surgery (Surgical Services) Gynecology (Inpatient) Hazardous Medication Compounding (Inpatient) Neuro/Spine ICU (Intensive Care Unit) Neuro/Spine Unit (Inpatient) Neurosurgery (Surgical Services) Non-Sterile Medication Compounding (Inpatient) Normal Newborn Nursery (Inpatient) Nuclear Medicine (Imaging/Diagnostic Services) Ophthalmology (Surgical Services) Orthopedic Surgery (Surgical Services) Orthopedic/Spine Unit (Inpatient) Outpatient Clinics (Outpatient) Pediatric Unit (Inpatient) Plastic Surgery (Surgical Services) Positron Emission Tomography (PET) (Imaging/Diagnostic Services) Post Anesthesia Care Unit (PACU) (Inpatient) Radiation Oncology (Imaging/Diagnostic Services) Sleep Laboratory (Sleep Laboratory) Sterile Medication Compounding (Inpatient) Surgical ICU (Intensive Care Unit) Surgical Unit (Inpatient) Thoracic Surgery (Surgical Services) Ultrasound (Imaging/Diagnostic Services)



Locations of Care

* Primary Location

Locations of Care	Available Services
	<ul style="list-style-type: none"> Hematology/Oncology Unit (Inpatient) Inpatient Unit (Inpatient) Interventional Radiology (Imaging/Diagnostic Services) Labor & Delivery (Inpatient) Magnetic Resonance Imaging (Imaging/Diagnostic Services) Medical /Surgical Unit (Inpatient) Medical ICU (Intensive Care Unit) Urology (Surgical Services) Vascular Surgery (Surgical Services)
Bon Secours St. Mary's Hospital of Richmond Inc. DBA: Bon Secours Patterson Avenue Family Practice 9600 Patterson Ave Henrico, VA 23229	Other Clinics/Practices located at this site: <ul style="list-style-type: none"> Bon Secours Patterson Ave. Sports Medicine and Physical Ther Services: <ul style="list-style-type: none"> Administration of High Risk Medications (Outpatient) Outpatient Clinics (Outpatient) Perform Invasive Procedure (Outpatient)
Bon Secours St. Mary's Hospital of Richmond Inc. DBA: Cardiovascular Associates of Virginia 7001 Forest Ave Suite 200 Richmond, VA 23230	Services: <ul style="list-style-type: none"> Administration of High Risk Medications (Outpatient) Single Specialty Practitioner (Outpatient)
Bon Secours St. Mary's Hospital of Richmond Inc. DBA: Bon Secours Commonwealth Internal Medicine Associates 9220 Forest Hill Ave Suite 1-A Richmond, VA 23235	Services: <ul style="list-style-type: none"> Outpatient Clinics (Outpatient)
Bon Secours St. Mary's Hospital of Richmond Inc. DBA: Bon Secours Wound Care Center 6900 Forest Avenue, Suite 115 Richmond, VA 23230	Services: <ul style="list-style-type: none"> Perform Invasive Procedure (Outpatient) Single Specialty Practitioner (Outpatient)



Bon Secours St. Mary's Hospital of Richmond Inc.

DBA: Bon Secours St. Mary's Hospital,
5801 Bremo Road, Richmond, VA

Org ID: 6387



Locations of Care

* Primary Location

Locations of Care	Available Services
Bon Secours St. Mary's Hospital of Richmond Inc. DBA: Bon Secours Physical Therapy and Sports Performance at Washi 2401 W. Leigh Street, Suite 110 Richmond, VA 23220	Services: <ul style="list-style-type: none"> Outpatient Clinics (Outpatient)
Bon Secours St. Mary's Hospital of Richmond Inc. DBA: St Marys Grove Avenue Imaging Center 2201 Grove Avenue Richmond, VA 23220	Services: <ul style="list-style-type: none"> Outpatient Clinics (Outpatient)
Bon Secours St. Mary's Hospital of Richmond Inc. DBA: Cardiovascular Associates of Virginia 11601 Ironbridge Road Chester, VA 23831	Services: <ul style="list-style-type: none"> Administration of High Risk Medications (Outpatient) Single Specialty Practitioner (Outpatient)
Bon Secours St. Mary's Hospital of Richmond Inc. DBA: Cardiovascular Associates of Virginia 13700 St. Francis Boulevard Midlothian, VA 23114	Services: <ul style="list-style-type: none"> Administration of High Risk Medications (Outpatient) Single Specialty Practitioner (Outpatient)
Bon Secours St. Mary's Hospital of Richmond Inc. DBA: Bon Secours Monument Internal Medicine 5855 Bremo Road, Suite 102, MOB North Richmond, VA 23226	Services: <ul style="list-style-type: none"> Outpatient Clinics (Outpatient) Perform Invasive Procedure (Outpatient)
Bon Secours St. Mary's Hospital of Richmond Inc. DBA: West End Internal Medicine 7001 Forest Avenue, Suite 2500 Richmond, VA 23230	Services: <ul style="list-style-type: none"> Outpatient Clinics (Outpatient)
Bon Secours St. Mary's Hospital of Richmond Inc. DBA: Bon Secours Cardiac Wellness Center 7001 Forest Avenue, Suite 101 Richmond, VA 23230	Services: <ul style="list-style-type: none"> Outpatient Clinics (Outpatient)



Bon Secours St. Mary's Hospital of Richmond Inc.

DBA: Bon Secours St. Mary's Hospital,
5801 Brema Road, Richmond, VA

Org ID: 6387



Locations of Care

* Primary Location

Locations of Care	Available Services
Bon Secours St. Mary's Hospital of Richmond Inc. DBA: Bon Secours Richmond-Off-site Reprocessing Center (ORC) 2521 Brittons Hill Rd, Richmond, VA 23230 Richmond, VA 23230	Services: <ul style="list-style-type: none"> Single Specialty Practitioner (Outpatient)
Bon Secours St. Mary's Hospital of Richmond Inc. DBA: Bon Secours St. Mary's Short Pump Emergency Center 12320 West Broad Street Henrico, VA 23233	Services: <ul style="list-style-type: none"> Administration of Blood Product (Outpatient) Administration of High Risk Medications (Outpatient) Anesthesia (Outpatient) Perform Invasive Procedure (Outpatient)
Bon Secours St. Mary's Hospital of Richmond, Inc DBA: Bon Secours St. Marys Perinatal Center 5855 Brema Road, MOB North, Suite 306 Richmond, VA 23226	Services: <ul style="list-style-type: none"> Perform Invasive Procedure (Outpatient) Single Specialty Practitioner (Outpatient)
Bon Secours St. Mary's Hospital of Richmond, Inc. DBA: Bon Secours St. Mary's Women's Imaging Center 5875 Brema Road MOB South, Suite 105 Richmond, VA 23226	Services: <ul style="list-style-type: none"> Outpatient Clinics (Outpatient) Perform Invasive Procedure (Outpatient)
Bon Secours St. Mary's Hospital of Richmond, Inc. DBA: Bon Secours St. Mary's Sleep Lab 5875 Brema Road, MOB South, Suit 709 Richmond, VA 23226	Services: <ul style="list-style-type: none"> Outpatient Clinics (Outpatient)
Bon Secours St. Mary's Hospital of Richmond, Inc. DBA: Bon Secours Laboratory Services of Richmond 14051 St. Francis Blvd, Suite 2204 Midlothian, VA 23114	Services: <ul style="list-style-type: none"> Laboratory Draw Station (Outpatient)



Locations of Care

* Primary Location

Locations of Care	Available Services
Bon Secours St. Mary's Hospital of Richmond, Inc. DBA: Bon Secours Laboratory Services, Richmond 9220 Forest Hill Avenue, Suite 1-A Richmond, VA 23235	Services: <ul style="list-style-type: none">Laboratory Draw Station (Outpatient)
Bon Secours St. Mary's Hospital of Richmond, Inc. DBA: Bon Secours St. Mary's Hospital Lymphedema Clinic 5875 Bremon Road, Suite 611 Richmond, VA 23226	Services: <ul style="list-style-type: none">Outpatient Clinics (Outpatient)



National Quality Improvement Goals

Reporting Period: January 2019 - December 2019

Symbol Key

- This organization achieved the best possible results
- This organization's performance is above the target range/value.
- This organization's performance is similar to the target range/value.
- This organization's performance is below the target range/value.
- Not displayed

Footnote Key

1. The Measure or Measure Set was not reported.
2. The Measure Set does not have an overall result.
3. The number of patients is not enough for comparison purposes.
4. The measure meets the Privacy Disclosure Threshold rule.
5. The organization scored above 90% but was below most other organizations.
6. The Measure results are not statistically valid.
7. The Measure results are based on a sample of patients.
8. The number of months with Measure data is below the reporting requirement.
9. The measure results are temporarily suppressed pending resubmission of updated data.
10. Test Measure: a measure being evaluated for reliability of the individual data elements or awaiting National Quality Forum Endorsement.
11. There were no eligible patients that met the denominator criteria.

Compared to other Joint
Commission

Accredited Organizations

Measure Area	Explanation	Nationwide	Statewide
Emergency Department	This category of evidence based measures assesses the time patients remain in the hospital Emergency Department prior to inpatient admission.	²	²

Compared to other Joint Commission
Accredited Organizations

Measure	Explanation	Hospital Results	Compared to other Joint Commission Accredited Organizations			
			Nationwide		Statewide	
			Top 10% Scored at Most:	Weighted Median:	Top 10% Scored at Most:	Weighted Median:
Admit Decision Time to ED Departure Time for Admitted Patients	The amount of time (in minutes) it takes from the time the physician decides to admit a patient into the hospital from the Emergency Department until the patient actually leaves the ED to go to the inpatient unit.	² 162.00 minutes 680 eligible Patients	55.00	133.00	50.42	104.00



The Joint Commission only reports measures endorsed by the National Quality Forum.

* This information can also be viewed at www.hospitalcompare.hhs.gov

---- Null value or data not displayed.

For further information and explanation of the Quality Report contents, refer to the "Quality Report User Guide."



National Quality Improvement Goals

Reporting Period: January 2019 - December 2019

Symbol Key

- This organization achieved the best possible results
- This organization's performance is above the target range/value.
- This organization's performance is similar to the target range/value.
- This organization's performance is below the target range/value.
- Not displayed

Footnote Key

1. The Measure or Measure Set was not reported.
2. The Measure Set does not have an overall result.
3. The number of patients is not enough for comparison purposes.
4. The measure meets the Privacy Disclosure Threshold rule.
5. The organization scored above 90% but was below most other organizations.
6. The Measure results are not statistically valid.
7. The Measure results are based on a sample of patients.
8. The number of months with Measure data is below the reporting requirement.
9. The measure results are temporarily suppressed pending resubmission of updated data.
10. Test Measure: a measure being evaluated for reliability of the individual data elements or awaiting National Quality Forum Endorsement.
11. There were no eligible patients that met the denominator criteria.

Compared to other Joint Commission
Accredited Organizations

Measure Area	Explanation	Nationwide	Statewide
Perinatal Care	This category of evidenced based measures assesses the care of mothers and newborns.	2	2

Compared to other Joint Commission
Accredited Organizations

Measure	Explanation	Hospital Results	Compared to other Joint Commission Accredited Organizations			
			Nationwide	Average Rate:	Statewide	Average Rate:
Antenatal Steroids	This measure reports the overall number of mothers who were at risk of preterm delivery at 24-32 weeks gestation receiving antenatal steroids prior to delivering preterm newborns. Antenatal steroids are steroids given before birth.	 100% of 52 eligible Patients	100%	98%	100%	100%
Cesarean Birth	This measure reports the number of first-time moms with a full-term, single baby in a head-down position who delivered the baby by cesarean section.	 ---	12%	25%	14%	26%
Elective Delivery	This measure reports the overall number of mothers who had elective vaginal deliveries or elective cesarean sections at equal to and greater than 37 weeks gestation. An elective delivery is the delivery of a newborn(s) when the mother was not in active labor or presented with spontaneous ruptured membranes prior to medical induction and/or cesarean section.	 1% of 162 eligible Patients	0%	2%	0%	1%
Exclusive Breast Milk Feeding	This measure reports the overall number of newborns who are exclusively breast milk fed during the newborns entire hospitalization. Exclusive breast milk feeding is when a newborn receives only breast milk and no other liquids or solids except for drops or syrups consisting of vitamins, minerals, or medicines.	 63% of 1094 eligible Patients	73%	51%	62%	52%
Unexpected Complications in Term Newborns per 1000 livebirths - Moderate Rate	The moderate rate equals the number of patients with moderate complications.	10 1457.00 minutes 1029 eligible Patients				



The Joint Commission only reports measures endorsed by the National Quality Forum.

* This information can also be viewed at www.hospitalcompare.hhs.gov






---- Null value or data not displayed.



National Quality Improvement Goals

Reporting Period: January 2019 - December 2019

Symbol Key



-  This organization achieved the best possible results
-  This organization's performance is above the target range/value.
-  This organization's performance is similar to the target range/value.
-  This organization's performance is below the target range/value.
-  Not displayed

Footnote Key



1. The Measure or Measure Set was not reported.
2. The Measure Set does not have an overall result.
3. The number of patients is not enough for comparison purposes.
4. The measure meets the Privacy Disclosure Threshold rule.
5. The organization scored above 90% but was below most other organizations.
6. The Measure results are not statistically valid.
7. The Measure results are based on a sample of patients.
8. The number of months with Measure data is below the reporting requirement.
9. The measure results are temporarily suppressed pending resubmission of updated data.
10. Test Measure: a measure being evaluated for reliability of the individual data elements or awaiting National Quality Forum Endorsement.
11. There were no eligible patients that met the denominator criteria.

Compared to other Joint
Commission

Accredited Organizations

Measure Area	Explanation	Nationwide	Statewide
Perinatal Care	This category of evidenced based measures assesses the care of mothers and newborns.	 2	 2

Compared to other Joint Commission
Accredited Organizations

Measure	Explanation	Compared to other Joint Commission Accredited Organizations				
		Hospital Results	Top 10% Scored at Least:	Average Rate:	Top 10% Scored at Least:	Average Rate:
Unexpected Complications in Term Newborns per 1000 livebirths - Overall Rate	This measure looks at the number of full-term single babies with a normal birth weight and with no preexisting conditions, these are babies that are expected to do well and routinely go home with the mother.	 10 2137.00 minutes 1029 eligible Patients				
Unexpected Complications in Term Newborns per 1000 livebirths - Severe Rate	The severe rate equals the number of patients with severe complications.	 10 680.00 minutes 1029 eligible Patients				



The Joint Commission only reports measures endorsed by the National Quality Forum.

* This information can also be viewed at www.hospitalcompare.hhs.gov

---- Null value or data not displayed.

For further information and explanation of the Quality Report contents, refer to the "Quality Report User Guide."